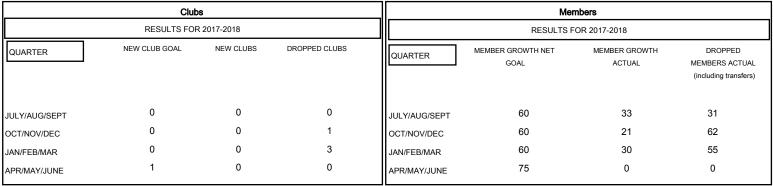


# MONTHLY MEMBERSHIP PROGRESS REPORT

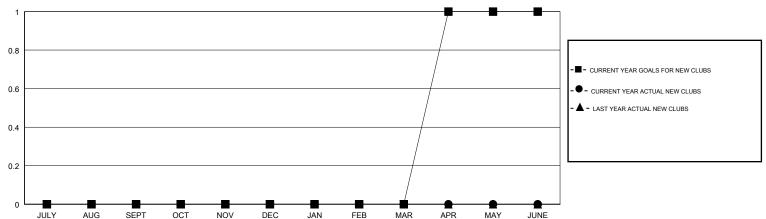
### District 201Q2

Results as of: 03/31/2018

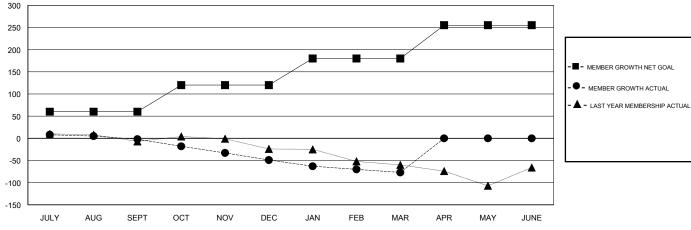
## GMT: ANN ELDRIDGE LOCATION AUSTRALIA GMT CA



## GOALS AND ACTUAL NEW CLUBS CUMULATIVE



### GOALS AND ACTUAL MEMBERS CUMULATIVE



DROPPED CLUBS: 4		26 CLUBS OF 66 ADDED 1 OR MORE NEW MEMBERS	GENDER DISTRIBUTION  MALE 704 (61.92%)  FEMALE 433 (38.08%)  Women Percentage Fiscal Year Goal: 40%	
DECEASED	13	CLICK HERE FOR CUMULATIVE  MEMBERSHIP DATA	TOTAL FAMILY UNIT MEMBERS	180
OTHER TOTAL	6 129 148		FAMILY MEMBERS PAYING HALF DUES	91